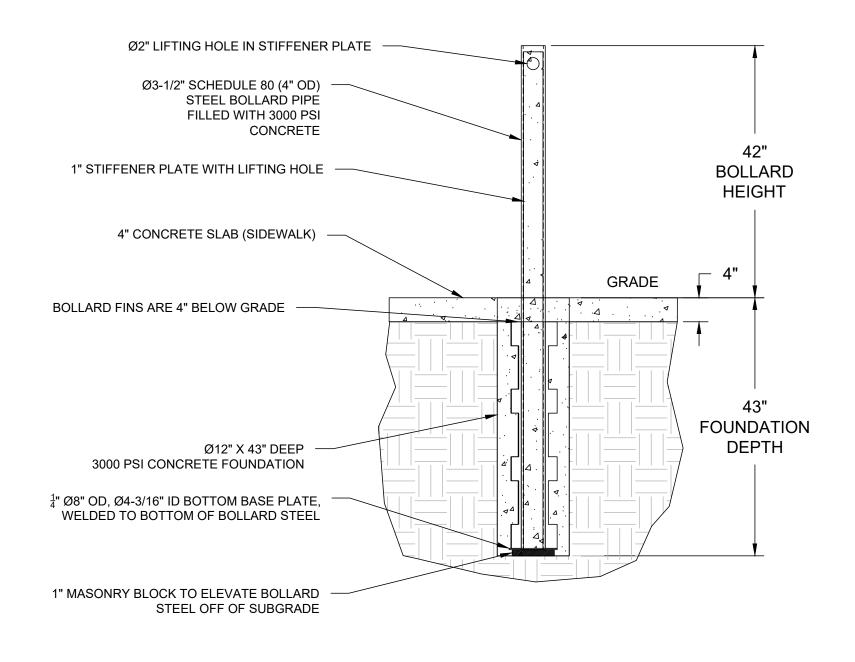
STOREFRONT BOLLARD - MODEL SFB-S10
CRASH TESTED TO ASTM F3016 S10/P1 - STOPS 5,000LB VEHICLE @ 10MPH IMPACT





BARRIER1 SYSTEMS, LLC

3300 BATTLEGROUND AVE, STE 320 GREENSBORO, NC 27410 (336) 617-8478 www.barrier1.com sales@barrier1.com

PATENT PROTECTED

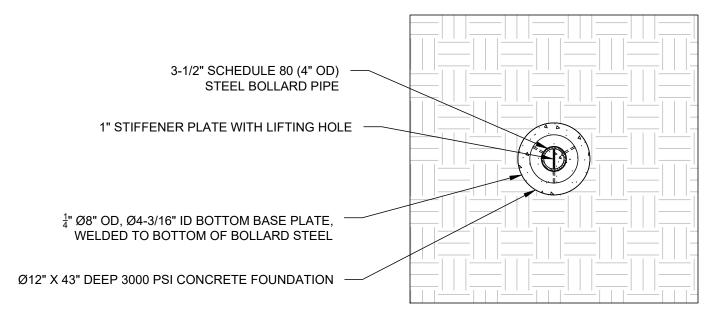
THE DRAWINGS AND INFORMATION CONTAINED HEREIN ARE PROPRIETARY AND CONFIDENTIAL, AND ARE AUTHORIZED ONLY FOR USE FOR WORK ASSOCIATED WITH BARRIER1 SYSTEMS, LLC ALL RIGHTS RESERVED.

ELEVATION VIEW (STAND ALONE)

SFB-S10 WEBSITE DRAWING SHEET: 1 OF 6

20230830-10-M

STOREFRONT BOLLARD - MODEL SFB-S10
CRASH TESTED TO ASTM F3016 S10/P1 - STOPS 5,000LB VEHICLE @ 10MPH IMPACT







BARRIER1 SYSTEMS, LLC

3300 BATTLEGROUND AVE, STE 320 GREENSBORO, NC 27410 (336) 617-8478 www.barrier1.com sales@barrier1.com

PATENT PROTECTED

THE DRAWINGS AND INFORMATION CONTAINED HEREIN ARE PROPRIETARY AND CONFIDENTIAL, AND ARE AUTHORIZED ONLY FOR USE FOR WORK ASSOCIATED WITH BARRIER1 SYSTEMS, LLC ALL RIGHTS RESERVED.

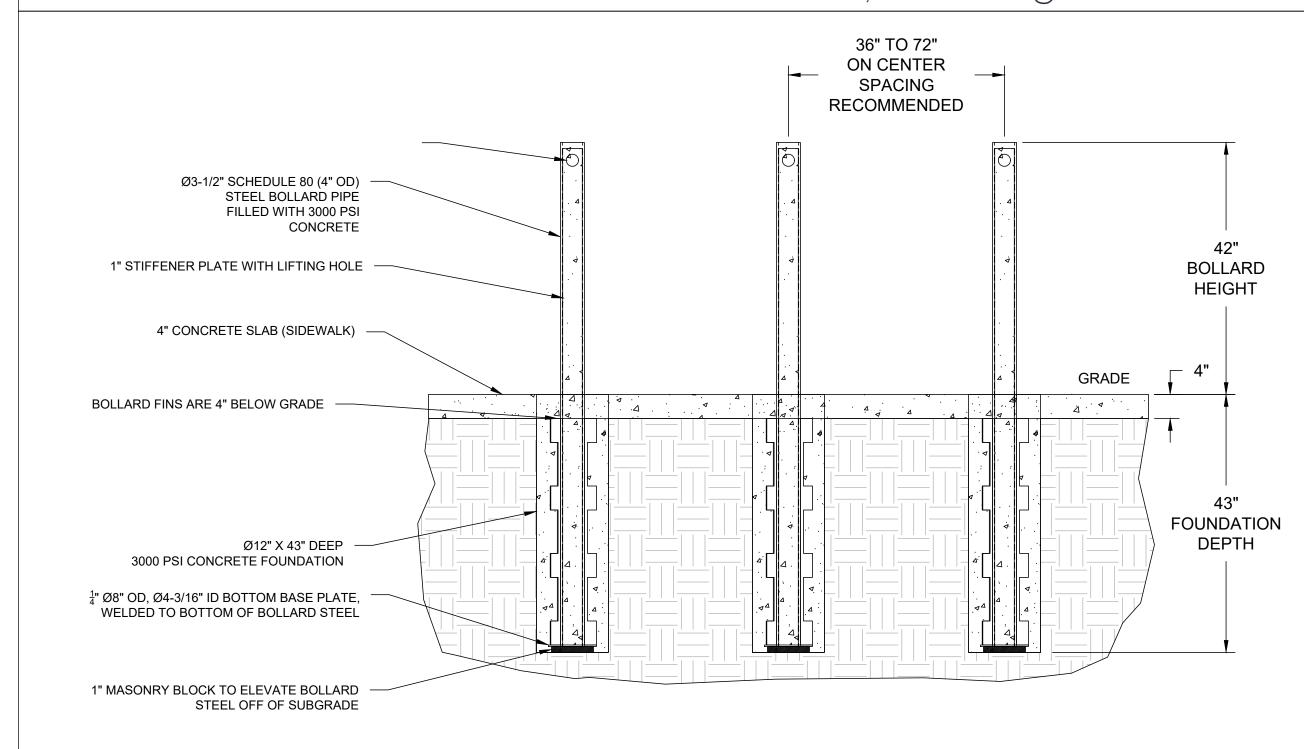
TOP VIEW (STAND ALONE)

SFB-S10 WEBSITE DRAWING

SHEET: 2 OF 6

20230830-10-M

STOREFRONT BOLLARD - MODEL SFB-S10
CRASH TESTED TO ASTM F3016 S10/P1 - STOPS 5,000LB VEHICLE @ 10MPH IMPACT





BARRIER1 SYSTEMS, LLC

3300 BATTLEGROUND AVE, STE 320 GREENSBORO, NC 27410 (336) 617-8478 www.barrier1.com sales@barrier1.com

PATENT PROTECTED

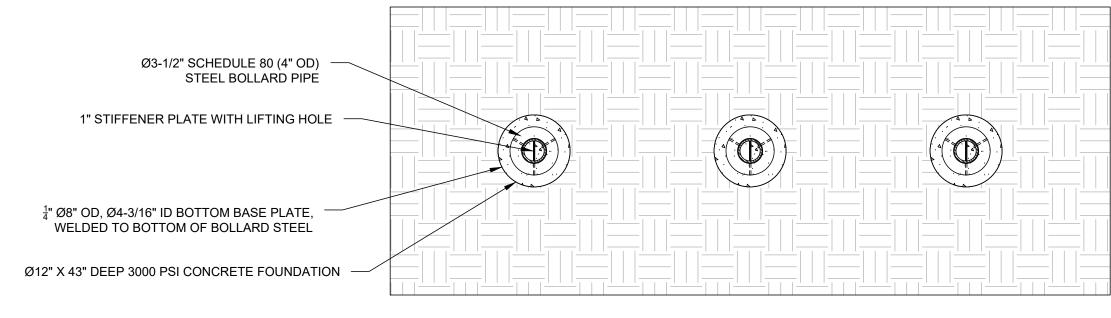
THE DRAWINGS AND INFORMATION CONTAINED HEREIN ARE PROPRIETARY AND CONFIDENTIAL, AND ARE AUTHORIZED ONLY FOR USE FOR WORK ASSOCIATED WITH BARRIER1 SYSTEMS, LLC ALL RIGHTS RESERVED.

ELEVATION VIEW (ARRAY)

SFB-S10 WEBSITE DRAWING SHEET: 3 OF 6

20230830-10-M

STOREFRONT BOLLARD - MODEL SFB-S10
CRASH TESTED TO ASTM F3016 S10/P1 - STOPS 5,000LB VEHICLE @ 10MPH IMPACT







BARRIER1 SYSTEMS, LLC

3300 BATTLEGROUND AVE, STE 320 GREENSBORO, NC 27410 (336) 617-8478 www.barrier1.com sales@barrier1.com

PATENT PROTECTED

THE DRAWINGS AND INFORMATION CONTAINED HEREIN ARE PROPRIETARY AND CONFIDENTIAL, AND ARE AUTHORIZED ONLY FOR USE FOR WORK ASSOCIATED WITH BARRIER1 SYSTEMS, LLC ALL RIGHTS RESERVED.

TOP VIEW (ARRAY)

SFB-S10 WEBSITE DRAWING SHEET: 4 OF 6

20230830-10-M

STOREFRONT BOLLARD - MODEL SFB-S10 CRASH TESTED TO ASTM F3016 S10/P1 - STOPS 5,000LB VEHICLE @ 10MPH IMPACT

PREFABRICATED BOLLARD MATERIALS PROVIDED BY BARRIER1 SYSTEMS

STANDARD FINISH: BLACK PAINT

> BOLLARD ASSEMBLY QTY: 1 (PER ORDER)

MATERIALS PROVIDED BY INSTALLER

- 1. CONCRETE, 0.12 CUBIC YARDS PER BOLLARD
- 2. CHAIRS TO ELEVATE BOLLARDS ABOVE SUBGRADE



BARRIER1 SYSTEMS, LLC

3300 BATTLEGROUND AVE, STE 320 GREENSBORO, NC 27410 (336) 617-8478 www.barrier1.com sales@barrier1.com

PATENT PROTECTED

THE DRAWINGS AND INFORMATION CONTAINED HEREIN ARE PROPRIETARY AND CONFIDENTIAL, AND ARE AUTHORIZED ONLY FOR USE FOR WORK ASSOCIATED WITH BARRIER1 SYSTEMS, LLC ALL RIGHTS RESERVED.

MATERIALS PROVIDED

SFB-S10 WEBSITE DRAWING

SHEET: 5 OF 6

20230830-10-M

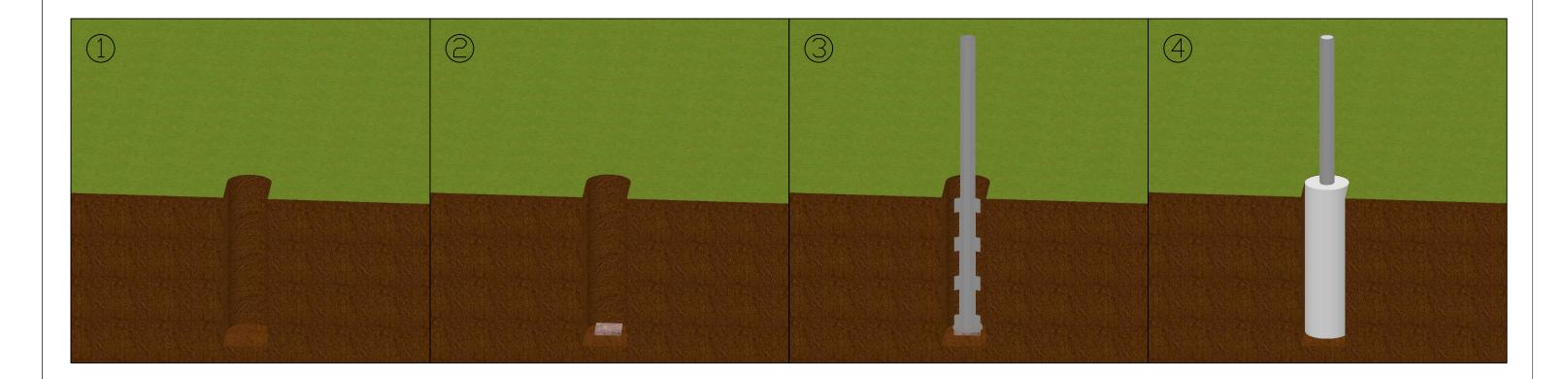
STOREFRONT BOLLARD - MODEL SFB-S10
CRASH TESTED TO ASTM F3016 S10/P1 - STOPS 5,000LB VEHICLE @ 10MPH IMPACT

(1) CORE DRILL Ø12" EXCAVATION TO DEPTH OF 43".

(3) PLACE PREFABRICATED BOLLARD INTO EXCAVATION.

USE MASONRY BLOCK OR CHAIRS TO ELEVATE BOLLARD OFF SUBGRADE, SO THAT TOP OF RIB IS 4" BELOW TOP OF FINISHED GRADE.

4 POUR AND VIBRATE CONCRETE IN EXCAVATION AND BOLLARD TUBE.





BARRIER1 SYSTEMS, LLC

3300 BATTLEGROUND AVE, STE 320 GREENSBORO, NC 27410 (336) 617-8478 www.barrier1.com sales@barrier1.com

PATENT PROTECTED

THE DRAWINGS AND INFORMATION CONTAINED HEREIN ARE PROPRIETARY AND CONFIDENTIAL, AND ARE AUTHORIZED ONLY FOR USE FOR WORK ASSOCIATED WITH BARRIER1 SYSTEMS, LLC ALL RIGHTS RESERVED.

INSTALLATION STEPS

SFB-S10 WEBSITE DRAWING SHEET: 6 OF 6

20230830-10-M