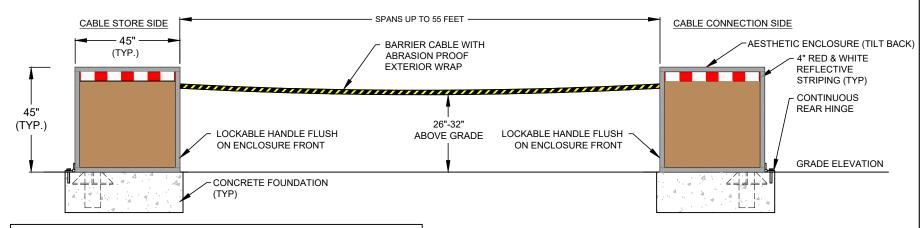
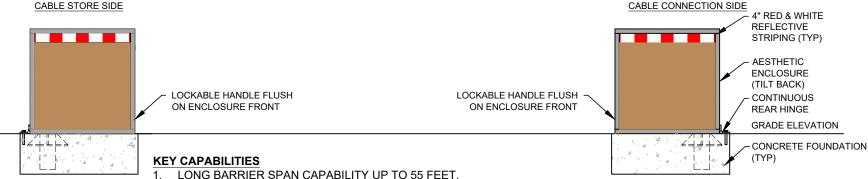
STOPS 15,000 LB. VEHICLE AT 30 MPH IMPACT (LONG SPAN CAPABILITY, 3 MINUTES TO CONNECT OR DISCONNECT) ASTM F2656-07 M30 P2(K4) ENGINEERED, CRASH TESTED COMPONENTS

FRONT VIEW - BARRIER CABLE IN PLACE ACROSS ROADWAY



FRONT VIEW - BARRIER CABLE STORED INSIDE COVER



- 2. CONNECT OR DISCONNECT IN ABOUT 4 MINUTES BY 1 PERSON MANUALLY.
- 3. HIGH STRENGTH CABLE WITH ABRASION PROOF EXTERIOR WRAP.
- 4. QUICK INSTALLATION IN 1-1/2 DAYS (PREFABRICATED COMPONENTS).
- 5. BARRIER CAN REMAIN IN "UP" OR "DOWN" POSITIONS.
- 6. SMALL LOCKABLE AESTHETIC ENCLOSURES (STORE BARRIER CABLE INSIDE)
- 7. CUSTOM AESTHETIC ENCLOSURE COLORS AVAILABLE. NON RUSTING ALUMINUM.
- ALL WEATHER USE.
- SIMPLE TO OPERATE WITH MINIMAL MAINTENANCE.



BARRIER1 SYSTEMS, INC.

8015 THORNDIKE ROAD GREENSBORO, NC 27409 (336) 617-8478 (336) 617-8471 FAX mlamore@barrier1.us 'www.barrier1.us

THE DRAWINGS AND INFORMATION CONTAINED HEREIN ARE PROPRIETARY AND CONFIDENTIAL AND FOR USE BY ONLY PERSONS WORKING ON PROJECT WITH BARRIER1 SYSTEMS, INC. DO NOT COPY OR REPRODUCE. ALL RIGHTS RESERVED.

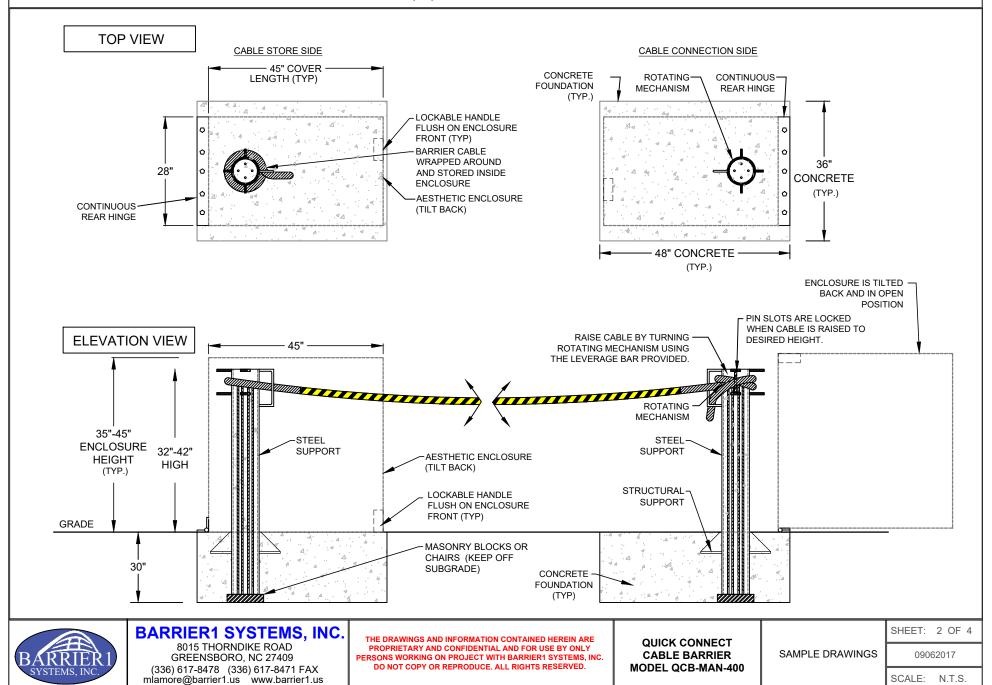
QUICK CONNECT **CABLE BARRIER MODEL QCB-MAN-400**

SAMPLE DRAWINGS

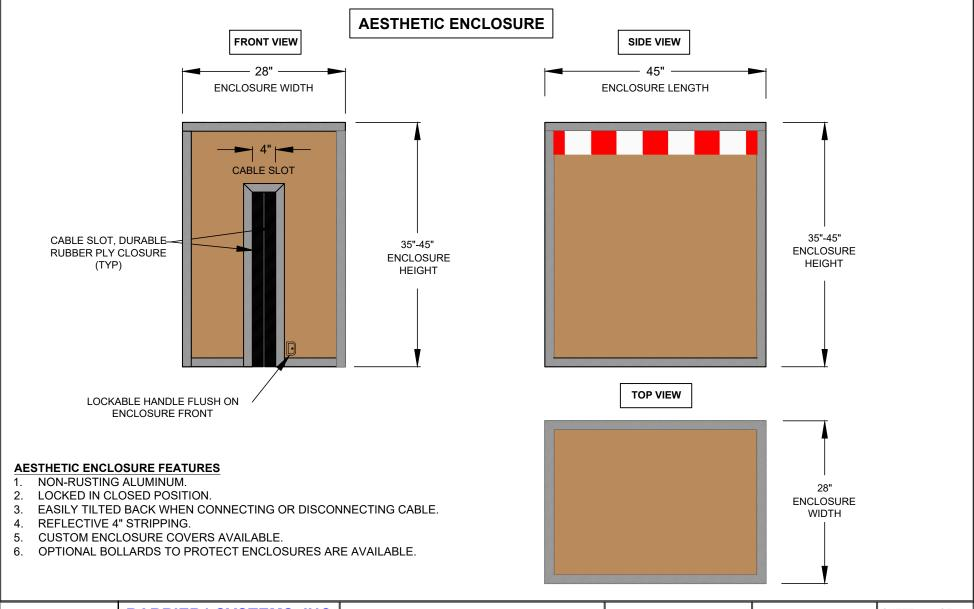
SHEET: 1 OF 4 09062017

SCALE: N.T.S.

STOPS 15,000 LB. VEHICLE AT 30 MPH IMPACT (LONG SPAN CAPABILITY, 3 MINUTES TO CONNECT OR DISCONNECT)
ASTM F2656-07 M30 P2(K4) ENGINEERED, CRASH TESTED COMPONENTS



STOPS 15,000 LB. VEHICLE AT 30 MPH IMPACT (LONG SPAN CAPABILITY, 3 MINUTES TO CONNECT OR DISCONNECT)
ASTM F2656-07 M30 P2(K4) ENGINEERED, CRASH TESTED COMPONENTS





BARRIER1 SYSTEMS, INC.

8015 THORNDIKE ROAD GREENSBORO, NC 27409 (336) 617-8478 (336) 617-8471 FAX mlamore@barrier1.us www.barrier1.us THE DRAWINGS AND INFORMATION CONTAINED HEREIN ARE PROPRIETARY AND CONFIDENTIAL AND FOR USE BY ONLY PERSONS WORKING ON PROJECT WITH BARRIER1 SYSTEMS, INC. DO NOT COPY OR REPRODUCE. ALL RIGHTS RESERVED.

QUICK CONNECT CABLE BARRIER MODEL QCB-MAN-400

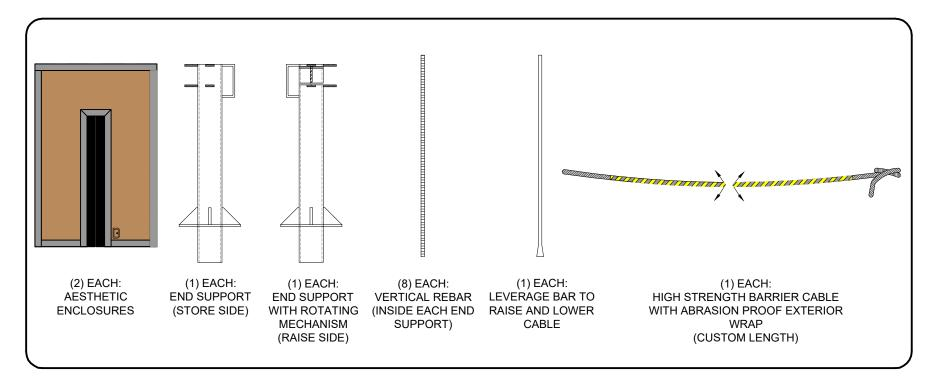
SAMPLE DRAWINGS

SHEET: 3 OF 4

SCALE: N.T.S.

STOPS 15,000 LB. VEHICLE AT 30 MPH IMPACT (LONG SPAN CAPABILITY, 3 MINUTES TO CONNECT OR DISCONNECT)
ASTM F2656-07 M30 P2(K4) ENGINEERED, CRASH TESTED COMPONENTS

PREFABRICATED COMPONENTS PER SYSTEM PROVIDED BY BARRIER1 SYSTEMS



MATERIALS PROVIDED BY INSTALLATION CONTRACTOR

1. INSTALLATION CONTRACTOR TO PROVIDE ABOUT 2.2 TOTAL CUBIC YARDS OF CONCRETE.



BARRIER1 SYSTEMS, INC.

8015 THORNDIKE ROAD GREENSBORO, NC 27409 (336) 617-8478 (336) 617-8471 FAX mlamore@barrier1.us www.barrier1.us THE DRAWINGS AND INFORMATION CONTAINED HEREIN ARE PROPRIETARY AND CONFIDENTIAL AND FOR USE BY ONLY PERSONS WORKING ON PROJECT WITH BARRIER1 SYSTEMS, INC. DO NOT COPY OR REPRODUCE. ALL RIGHTS RESERVED.

QUICK CONNECT CABLE BARRIER MODEL QCB-MAN-400

SAMPLE DRAWINGS

SHEET: 4 OF 4

09062017

SCALE: N.T.S.